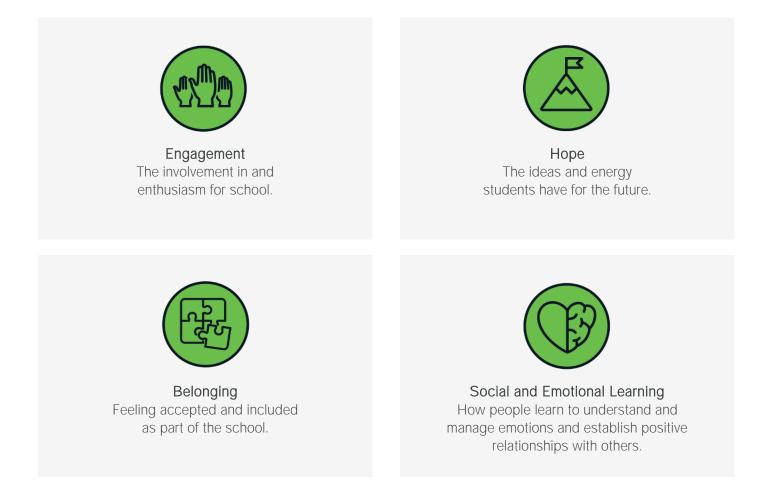
# Gallup Student Poll Engaged Today — Ready for Tomorrow

## Rocky River City School District

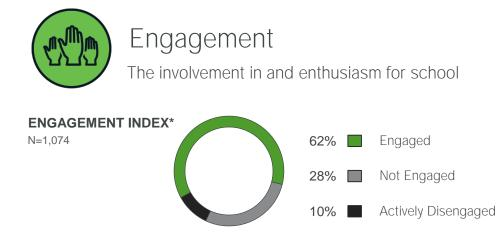
November 9 - November 13, 2020

#### INTRODUCTION

The Gallup Student Poll includes 22 items that measure engagement, hope, belonging and social and emotional learning elements for students in 5th through 12th grade.



This document contains proprietary research, copyrighted materials, and literary property of Gallup, Inc. Gallup<sup>®</sup> and Q<sup>12®</sup> are trademarks of Gallup, Inc. 0.1

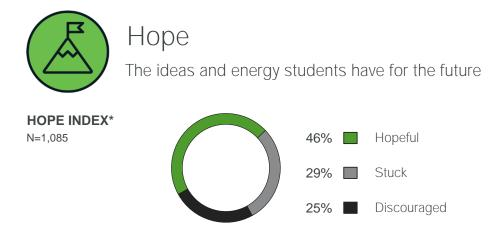


|                                  |             |               |                |               |      | Your I  | Your District |                      | Ov               | erall G        | SP         |
|----------------------------------|-------------|---------------|----------------|---------------|------|---------|---------------|----------------------|------------------|----------------|------------|
|                                  |             |               |                |               |      | Past    | Cur           | rent                 | Database**       |                |            |
| Overall GrandMean                |             |               |                |               |      | -       | 4.            | 13                   |                  | 3.85           |            |
| At this school, I get to do what | at I do bes | st every day. |                |               |      | -       | 3.            | 76                   |                  | 3.53           |            |
| My teachers make me feel my      | schoolw     | ork is import | ant.           |               |      | -       | 4.2           | 21                   |                  | 3.98           |            |
| I feel safe in this school.      |             |               |                |               |      | -       | 4.            | 59                   |                  | 3.84           |            |
| I have fun at school.            |             |               |                |               |      | -       | 3.            | 50                   |                  | 3.44           |            |
| I have a best friend at school.  |             |               |                |               |      | -       | 4.3           | 36                   | 4.36             |                |            |
| In the last seven days, someo    | ne has to   | ld me I have  | done good v    | vork at schoo | l.   | -       | 3.96          |                      | 3.60             |                |            |
| In the last seven days, I have   | learned so  | omething inte | eresting at so | chool.        |      | -       | 4.15          |                      | 3.85             |                |            |
| The adults at my school care     | about me    |               |                |               |      | -       | 4.3           | 35                   | 3.82             |                |            |
| I have at least one teacher wh   | no makes    | me excited a  | bout the futu  | ire.          |      | -       | - 4.26        |                      |                  | 4.08           |            |
| GRANDMEAN BY GRADE               | 5th         | 6th           | 7th            | 8th           | 9th  | 10th    |               | 11th                 |                  | 12th           |            |
|                                  | 4.26        | 4.28          | 4.15           | 4.22          | 4.01 | 3.97    |               | 3.89                 |                  | 3.82           |            |
| ITEM RESPONSES                   |             |               |                |               |      | TOTAL N | %1<br>Strongl | <b>%2</b><br>y Disag | <b>%3</b><br>ree | %4<br>Strongly | %5<br>Agre |
| At this school, I get to do what | at I do bes | st every day. |                |               |      | 1,079   | 2             | 8                    | 23               | 45             | 22         |
| My teachers make me feel my      | schoolw     | ork is import | ant.           |               |      | 1,104   | 1             | 4                    | 14               | 36             | 45         |

| My tedeners make me reer my seneowork is important.                          | 1,101 |   | -  | 1.4 | 00 | 40 |  |
|--|-------|---|----|-----|----|----|--|
| I feel safe in this school.  | 1,100 | 1 | 1  | 6   | 21 | 71 |  |
| I have fun at school.  | 1,104 | 6 | 12 | 27  | 36 | 19 |  |
| I have a best friend at school.  | 1,092 | 5 | 3  | 8   | 17 | 67 |  |
| In the last seven days, someone has told me I have done good work at school. | 1,073 | 9 | 8  | 11  | 24 | 49 |  |
| In the last seven days, I have learned something interesting at school.      | 1,103 | 4 | 5  | 14  | 28 | 49 |  |
| The adults at my school care about me.                                       | 1,083 | 0 | 3  | 11  | 32 | 54 |  |
| I have at least one teacher who makes me excited about the future.           | 1,082 | 4 | 6  | 9   | 24 | 57 |  |
|  |       |   |    |     |    |    |  |

\*A minimum n size of 100 is required for full index results and an n size of 30 for percentage engaged only results. \*\*Overall GSP Database reflects results from previous three years.

Copyright © 1993-1998, 2020 Gallup, Inc. All rights reserved.



|  | Your | District | Overall GSP |
|--|------|----------|-------------|
|  | Past | Current  | Database**  |
| Overall GrandMean                            | -    | 4.31     | 4.27        |
| I know I will graduate from high school.     | -    | 4.71     | 4.63        |
| I have a great future ahead of me.           | _    | 4.42     | 4.37        |
| I can think of many ways to get good grades. | -    | 4.25     | 4.15        |
| I have many goals.                           | -    | 4.12     | 4.14        |
| I can find many ways around problems.        | -    | 4.02     | 3.88        |
| I know I will find a good job in the future. | -    | 4.30     | 4.35        |

| GRANDMEAN BY GRADE              | 5th         | 6th    | 7th                | 8th               | 9th     | 10th    |        | 11th     |      | 12th     |         |
|---------------------------------|-------------|--------|--------------------|-------------------|---------|---------|--------|----------|------|----------|---------|
| GRANDWEAN BT GRADE              | 4.25        | 4.41   | 4.23               | 4.35              | 4.28    | 4.33    |        | 4.34     |      | 4.28     |         |
| ITEM RESPONSES                  |             |        |                    |                   |         |         | %1     | %2       | %3   | %4       | %5      |
|                                 |             |        |                    |                   |         | TOTAL N | Strong | ly Disag | gree | Strongly | / Agree |
| I know I will graduate from hi  | gh school.  |        |                    |                   |         | 1,088   | 0      | 1        | 4    | 16       | 78      |
| I have a great future ahead o   | f me.       |        |                    |                   |         | 1,075   | 1      | 2        | 10   | 30       | 58      |
| I can think of many ways to g   | jet good gi | rades. |                    |                   |         | 1,106   | 1      | 3        | 13   | 34       | 49      |
| I have many goals.              |             |        |                    |                   |         | 1,105   | 3      | 4        | 18   | 30       | 46      |
| I can find many ways around     | problems.   |        |                    |                   |         | 1,109   | 1      | 3        | 20   | 44       | 32      |
| I know I will find a good job i |             |        | e of 30 for percen | tage hopeful only | results | 1,076   | 1      | 2        | 12   | 34       | 50      |

\*A minimum n size of 100 is required for full index results and an n size of 30 for percentage hopeful only results. \*\*Overall GSP Database reflects results from previous three years.

### Rocky River City School District



# Belonging

Feeling accepted and included as part of the school.

#### BELONGING

N=1,005

|   | Your District |  |
|---|---------------|--|
| Overall GrandMean   | 4.03          |  |
| If I were in trouble, there is an adult at school I can count on to help. | 4.05          |  |
| My classmates care about me.  | 3.82          |  |
| I feel like I belong at my school.  | 4.04          |  |
| This school is a good place for students like me.                         | 4.15          |  |

| GRANDMEAN BY GRADE                 | <b>5th</b><br>4.22 | <b>6th</b><br>4.34 | <b>7th</b><br>4.04 | <b>8th</b><br>4.13 | <b>9th</b><br>3.85 | <b>10th</b><br>3.70 |               |                      |                  |                |               |  |  |  |
|------------------------------------|--------------------|--------------------|--------------------|--------------------|--------------------|---------------------|---------------|----------------------|------------------|----------------|---------------|--|--|--|
| ITEM RESPONSES                     |                    |                    |                    |                    |                    | TOTAL N             | %1<br>Strongl | <b>%2</b><br>y Disag | <b>%3</b><br>ree | %4<br>Strongly | %5<br>⁄ Agree |  |  |  |
| If I were in trouble, there is an  | adult at s         | school I can c     | ount on to he      | elp.               |                    | 1,081               | 4             | 6                    | 16               | 28             | 46            |  |  |  |
| My classmates care about me        | 2.                 |                    |                    |                    |                    | 1,050               | 4             | 7                    | 23               | 35             | 31            |  |  |  |
| I feel like I belong at my school. |                    |                    |                    |                    |                    | 1,101               | 3             | 6                    | 17               | 31             | 43            |  |  |  |
| This school is a good place for    | or student         | s like me.         |                    |                    |                    | 1,085               | 3             | 4                    | 15               | 31             | 47            |  |  |  |



# Social and Emotional Learning

How people learn to understand and manage emotions and establish positive relationships with others.

SOCIAL AND EMOTIONAL LEARNING

N=1,073

|  | Your District |  |
|--|---------------|--|
| Overall GrandMean  | 3.76          |  |
| When I am angry or upset, I am very good at explaining what is bothering me to other people. | 3.07          |  |
| When I disagree with other people, I am very good at finding a solution to our problem.      | 3.70          |  |
| I am very good at listening to my friends when they are angry or upset about something.      | 4.49          |  |

| GRANDMEAN BY GRADE  | <b>5th</b><br>3.70                                    | <b>6th</b><br>3.78 | <b>7th</b><br>3.81 | <b>8th</b><br>3.81 | <b>9th</b><br>3.72 | <b>10th</b><br>3.71 |               |                      |                  |                |             | <b>12th</b><br>3.66 |  |
|---|---|--------------------|--------------------|--------------------|--------------------|---------------------|---------------|----------------------|------------------|----------------|-------------|---------------------|--|
| ITEM RESPONSES  |   |                    |                    |                    |                    | TOTAL N             | %1<br>Strongl | <b>%2</b><br>y Disag | <b>%3</b><br>ree | %4<br>Strongly | %5<br>Agree |                     |  |
| When I am angry or upset, I a people.   | am very go  | od at explair      | ning what is b     | oothering me       | to other           | 1,093               | 14            | 18                   | 27               | 28             | 13          |                     |  |
| When I disagree with other people, I am very good at finding a solution to our problem. |   |                    |                    | 1,101              | 3                  | 8                   | 26            | 42                   | 21               |                |             |                     |  |
| I am very good at listening to something.   | ning to my friends when they are angry or upset about |                    |                    | 1,104              | 0                  | 2                   | 8             | 29                   | 61               |                |             |                     |  |

# Items by Grade

|  | Your District |      |      |      |      |      |      |      |
|--|---------------|------|------|------|------|------|------|------|
|  | 5th           | 6th  | 7th  | 8th  | 9th  | 10th | 11th | 12th |
| ENGAGEMENT GRANDMEAN BY GRADE  | 4.26          | 4.28 | 4.15 | 4.22 | 4.01 | 3.97 | 3.89 | 3.82 |
| At this school, I get to do what I do best every day.  | 3.80          | 3.91 | 3.75 | 3.88 | 3.68 | 3.58 | 3.68 | 3.46 |
| My teachers make me feel my schoolwork is important.   | 4.41          | 4.39 | 4.15 | 4.30 | 4.02 | 4.08 | 4.07 | 3.82 |
| I feel safe in this school.  | 4.63          | 4.67 | 4.66 | 4.70 | 4.44 | 4.50 | 4.38 | 4.37 |
| I have fun at school.  | 3.70          | 3.71 | 3.41 | 3.54 | 3.36 | 3.29 | 3.46 | 3.32 |
| I have a best friend at school.  | 4.41          | 4.29 | 4.44 | 4.56 | 4.31 | 4.27 | 4.01 | 4.31 |
| In the last seven days, someone has told me I have done good work at school.                 | 3.99          | 4.12 | 3.94 | 4.08 | 3.93 | 3.84 | 3.63 | 3.74 |
| In the last seven days, I have learned something interesting at school.                      | 4.35          | 4.33 | 4.28 | 4.11 | 4.02 | 4.09 | 3.75 | 3.38 |
| The adults at my school care about me.   | 4.57          | 4.59 | 4.34 | 4.38 | 4.25 | 4.12 | 3.96 | 4.16 |
| I have at least one teacher who makes me excited about the future.                           | 4.41          | 4.42 | 4.36 | 4.31 | 4.08 | 4.03 | 4.03 | 3.97 |
| HOPE GRANDMEAN BY GRADE  | 4.25          | 4.41 | 4.23 | 4.35 | 4.28 | 4.33 | 4.34 | 4.28 |
| I know I will graduate from high school.   | 4.46          | 4.78 | 4.65 | 4.73 | 4.76 | 4.79 | 4.83 | 4.85 |
| I have a great future ahead of me.   | 4.38          | 4.53 | 4.35 | 4.48 | 4.34 | 4.37 | 4.46 | 4.33 |
| I can think of many ways to get good grades.   | 4.32          | 4.37 | 4.06 | 4.30 | 4.26 | 4.27 | 4.27 | 4.05 |
| I have many goals.   | 4.07          | 4.18 | 4.02 | 4.18 | 4.07 | 4.15 | 4.14 | 4.13 |
| I can find many ways around problems.  | 3.87          | 4.06 | 3.98 | 3.97 | 4.03 | 4.15 | 4.10 | 4.13 |
| I know I will find a good job in the future.   | 4.31          | 4.45 | 4.31 | 4.33 | 4.24 | 4.24 | 4.16 | 4.16 |
| BELONGING GRANDMEAN BY GRADE   | 4.22          | 4.34 | 4.04 | 4.13 | 3.85 | 3.70 | 3.74 | 3.77 |
| If I were in trouble, there is an adult at school I can count on to help.                    | 4.18          | 4.34 | 4.04 | 4.15 | 3.81 | 3.82 | 3.74 | 3.85 |
| My classmates care about me.   | 4.04          | 4.03 | 3.81 | 3.93 | 3.63 | 3.53 | 3.57 | 3.58 |
| I feel like I belong at my school.   | 4.21          | 4.39 | 4.11 | 4.08 | 3.87 | 3.69 | 3.69 | 3.69 |
| This school is a good place for students like me.  | 4.31          | 4.44 | 4.18 | 4.26 | 4.00 | 3.83 | 3.80 | 3.84 |
| SOCIAL AND EMOTIONAL LEARNING GRANDMEAN BY GRADE   | 3.70          | 3.78 | 3.81 | 3.81 | 3.72 | 3.71 | 3.78 | 3.66 |
| When I am angry or upset, I am very good at explaining what is bothering me to other people. | 2.90          | 3.12 | 3.06 | 3.16 | 3.00 | 3.11 | 3.03 | 3.10 |
| When I disagree with other people, I am very good at finding a solution to our problem.      | 3.70          | 3.67 | 3.76 | 3.78 | 3.64 | 3.62 | 3.83 | 3.45 |
| I am very good at listening to my friends when they are angry or upset about something.      | 4.51          | 4.50 | 4.55 | 4.44 | 4.50 | 4.45 | 4.48 | 4.37 |

- No Data available

# Appendix

#### SHARING GALLUP STUDENT POLL RESULTS

Gallup encourages schools and districts to share their Gallup Student Poll results with their local community and key stakeholders. Below are some guidelines for the public release of school, district and the overall convenience sample data and results.

- You can share the Gallup Student Poll participation results for your school and/or district. The Total N represents the total number of respondents for your school or district. Your school or district participation rate is based on the total number of eligible students in your school or district. Students in 5th through 12th grade are eligible to participate in the Gallup Student Poll.
- Please include the Gallup Student Poll Methodology and Limitations of Polling. If most eligible students in 5th through 12th grade were polled, the district (or school) may indicate that the data represent a census.
- Be cautious when comparing your school's or district's data to the overall line of data on your scorecard when publicly sharing results. Because the overall data in your school or district report are an aggregate of a convenience sample of schools that have opted to participate in the Gallup Student Poll, the data are not representative of the U.S. population of students in 5th through 12th grade and are thereby not fit for data comparisons. This scorecard reflects overall results from surveys completed in schools over the previous three years.
- You can share district or school plans to use the data to inform strategies and focus.

#### GALLUP STUDENT POLL METHODOLOGY AND LIMITATIONS OF POLLING

The annual Gallup Student Poll is available for schools and districts in the U.S. and Canada for a fee. The online poll is completed by a convenience sample of schools and districts. Gallup does not randomly select schools participating in the annual Gallup Student Poll. Schools and districts receive a scorecard with school or district-specific data. Participation rates vary by school. The poll is conducted during a designated survey period and available during school hours Monday through Friday only. The Gallup Student Poll is administered to students in 5th through 12th grade. The Gallup Student Poll adds additional elements for understanding school success beyond cognitive measures.

The overall data from the annual administration of the Gallup Student Poll may not reflect responses from a nationally representative sample of students. The overall data are not statistically weighted to reflect the U.S. or Canada student population; therefore, local schools and districts should use the overall data cautiously as a data comparison. School and district data and scorecards provide meaningful data for local comparisons and may inform strategic initiatives and programming, though the results are not generalizable beyond the participating school or district.